Static White and Monochrome Colors



Technical Information

	Plexineon Plexineon Monochrome Colors							667	Multiplier	TM-30		
MODEL	Static White	Red	Blue	Green	Magenta	Teal	Yellow	ССТ	(reference - 3000K)	CRI	Rf	Rg
	(30K)	Keu	BIUE	Green	Mageilla	lear	Tenow	2700K	0.94	90	88	97
OUTPUT OPTIONS				SO				3000K	1.00	90	87	97
Lumana Quitaut (2000K)	123 lm/ft	14 lm/ft	11 lm/ft	50 lm/ft	24 lm/ft	60 lm/ft	62 lm/ft	3500K	1.02	90	87	97
Lumens Output (3000K)	123 111/11	14 111/11	11 111/11	50 m/ n	24 111/11	00 111/11	02 Im/π	4000K	1.02	90	84	92
Average Power Consumption (for a 4' section)	3.2 W/ft	1.2 W/ft	1.4 W/ft	1.5 W/ft	2.6 W/ft	2.9 W/ft	2.7 W/ft					
Wavelength	N/A	622 nm	468 nm	525 nm	567 nm	486 nm	563 nm					
Efficacy	39 lm/W	12.1 lm/W	8.1 lm/W	33.8 lm/W	9.2 lm/W	20.9 lm/W	23.2 lm/W					
Cut Increment				1.97″								
Max Run Length (in series)	30 ft	32ft	32ft	32ft	32ft	32ft	32ft					

Ordering Code

MODEL	RUN LENGTH ¹	BEND	ССТ	OUTPUT	LENS	MOUNTING ³	FINISH	POWERFEED POSITION/TYPE	
PX - Plexineon	Run length in inches, 6" min, no max run length	SR-Straight Run EB-Factory Bend, Side/Easy Bend ²	- 27K - 2700K 30K - 300K 35K - 3500K 40K - 4000K B - Blue G - Green T - Teal Y - Yellow R - Red M - Magenta	SO - Standard	F-Frost- ed	SP-Suspension Mount, Standard Clips SPD-Suspension Mount, Decorative Clips ⁴	GC-Gloss Grey BK-Matte Black GY-Matte Grey WH-Matte White	B-4-Male Quick Connect One End, Female Quick Connect Other End	- Leave Blank) -For SR or FB - Quote Number entered by Inside Sales used for Factory Bends and Custom Drawings

1.

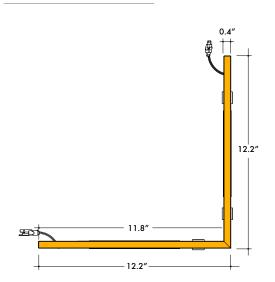
Static White and Monochrome colors are available in 2" increments, +/- ½" tolerance. Run Lengths over 96" (8ft) will be made af equal sections no longer than 96". Factory Bends require a Custom Drawing input at time of Quote to calculate total linear/arc length. Factory Bends require a Custom Drawing submittal at time of Order. Allow 2 weeks (typical) for Custom Drawing generation/ confirmation process.

Standard mounting clip included approximately every 30° of linear/arc length. Decorative Clips match the fixture finish, included approximately every 18° of linear/arc length. Quote Number correlates the Quote to the Custom Draving. If a single Quote includes different designs having the same length, add -1, -2, -3, etc. to the end of the Quote Number for each unique configuration. 3. 4. 5.

Static White and Monochrome Colors

Corner Dimensions

HC-SR Horizontal Corner



Ordering Code

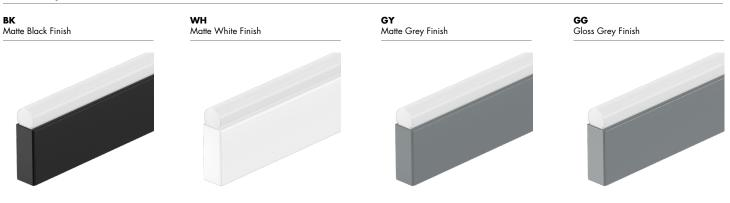
MODEL		ССТ	OUTPUT	LENS		FINISH	POWERFEED POSITION/TYPE
PX-Plexineon	HC-SR-Horizontal Corner	27K - 2700K 30K - 3000K 35K - 3500K 40K - 4000K B - Blue G - Green T - Teal Y - Yellow R - Red M - Magenta	SO - Standard	F - Frosted	SP-Suspension Mount, Standard Clips SPD-Suspension Mount, Decorative Clips ²	GG-Gloss Grey BK-Matte Black GY-Matte Grey WH-Matte White	B4-Male Quick Connect One End, Female Quick Connect Other End

11

Corners include 3 mounting clips.
Decorative Clips match the fixture finish.

Static White and Monochrome Colors

Finish Options

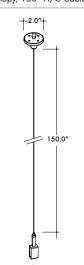


Suspension Hardware

- Suspension Hardware is included with Plexineon runs in the appropriate quantity, every 30" of linear/arc length
- Standard Clips have a stainless steel finish, Decorative Clip finishes match the fixture finishes •
- Canopy Finishes come in White.

SP/SPD

SC-1MP2-SCL-0X Suspension Kit with Single Clip, Ø2.0" canopy, 150" A/C Cable



Used approximately every 30" of linear/ arc length

ох	Clip Finish	Canopy Finish
00	Stainless Steel	White
01	Matte Black	White
02	Matte Grey	White
03	Matte White	White

SC-1MP2-DCL-0X Suspension Kit with Joiner Clip, Ø2.0" canopy, 150" A/C Cable

+2.0"+

150.0″

FIL

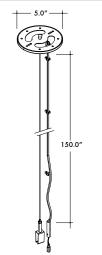
of a Suspended Run

Use to join two fixtures together in the middle

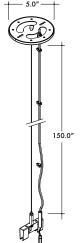
SC-1FC5-SCL-C2-OX Powerfeed Canopy Suspension Kit with Single Clip, Ø5.0" canopy, 150" A/C Cable

S

Pc h Joiner Clip, Ø5.0" canopy, 150" A/C Cable

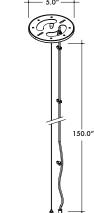


Used at the start of every Suspended Run



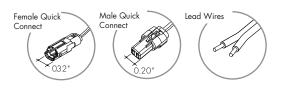
Used to join two fixtures together and to drop power in the middle of a Suspended Run

C-1FC5-	DCL-C2	-0X		
owerfeed	Canopy	Suspension	Kit	with



Static White and Monochrome Colors

Powerfeed and Connectors



60-H-0001-08 Female Quick Connect with 6" flying leads



Female Quick Connect with flying leads can be connected to the Power Supply at the start of a run. Can also be used with the Male Quick Connect to make wire jumpers. Use color suffix –08 for Black, -09 for Grey, or –10 for White.

70-TOL02-001-01

Mounting Clip Installation Tool

60-H-0002-08 Male Quick Connect with 6" flying leads



Male Quick Connect with flying leads can be used to make wire jumpers. Use color suffix –08 for Black, -09 for Grey, or –10 for White.

Additional Material

60-12-22AWGSBWN Weatherproof Wire Nut Silicone Filled



Order 2 per Power Supply.

55-STW02-050-00 50 ft of 14 gauge wire Black jacket, 2 conductors

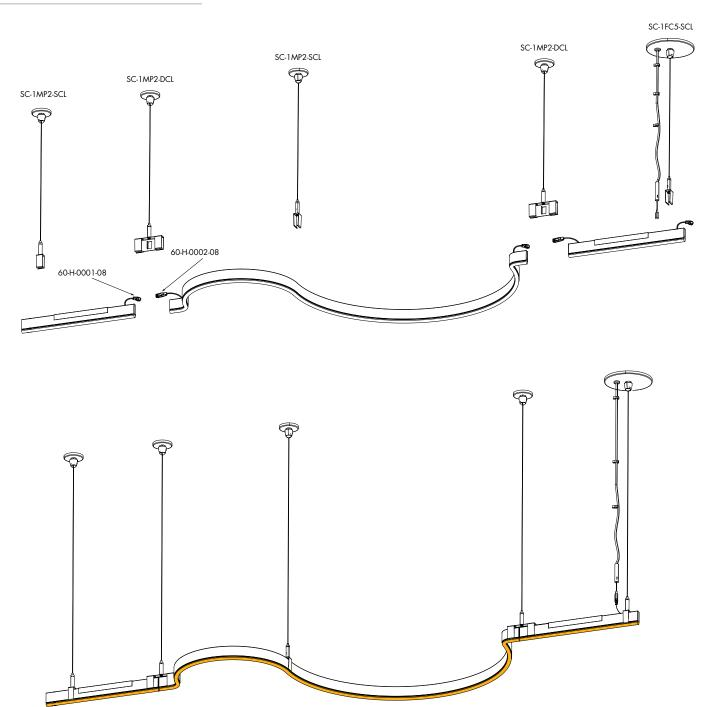
Sunlight, moisture resistant, and flame retardant PVC jacket per UL 1277 Timerer Timerer

Use for installation of Plexineon into Mounting Clips

Static White and Monochrome Colors

Sample Layout



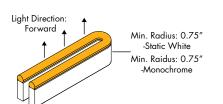


Static White and Monochrome Colors

Factory Bends

• Require Custom Drawing submittal and approval.

EB Factory Bend, Side/Easy Bend



10


Static White and Monochrome Colors

Common Applications

Custom Indoor Designs | Coves | Signs | Building Facades | Lobbies | Hallways | Statement Pieces | Restaurants Corporate Offices | Schools | Residential Towers | Parking Garages | Hotels | Bridges | Benches | Airports

کے (

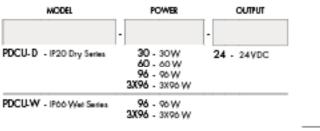
ſ

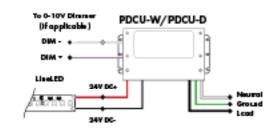


Power Supplies

See Power Supply instructions and spec sheet for wiring information. For a complete list of compatible dimmers, see Compatible Dimming Chart on the Resources page.

Universal Power Supply 1% 120VAC - 277VAC





0-10V dima down to 1%, MIW/EW/TRIAC dima down to 1%.	MODELS	PDCU-W 90W	PDCU-W 3X.96W	PDCU-D 30W	PDCU-D 60W	PDCU-D 90W	PDCU-D 3X 96W
For a complete list of compatible dimmers, see <u>Compatible Dimming Chart</u> on	Length	8.66"	11.85"	6.10"	7.93"	8.25"	9.57"
the Resources page.	Width	373"	4.32"	3.35"	3.35"	4.10"	5.94"
	Depth	1.61"	1.81"	1.33	1.32"	1.56"	1.13"

90W

8.25"

4.10"

1.56"

0-10V Dimming Power Supplies 0.1% 120VAC - 277VAC

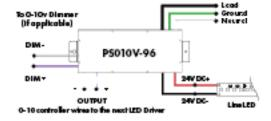
MODEL	POWER	OUTFUT	DIMWING
PSOIOV - O-IOV Power Supply dima down to 0.1%	- 96-96Watt 3096-3X96Watt	24 - 24 YDC	UN - Uneor LOG - Logarthmic

3X96

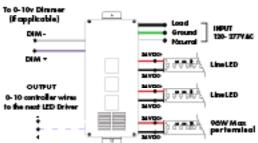
1575

6.62"

4.95"



P\$010V-3X96



Triac, MLV, & ELV Compatible Dimmers

96W

14.40'

5.20'

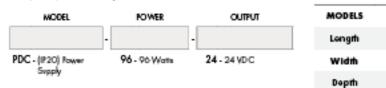
2.60"

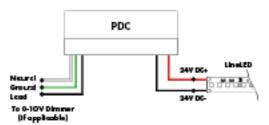
MODELS

Longth

Width

Depth





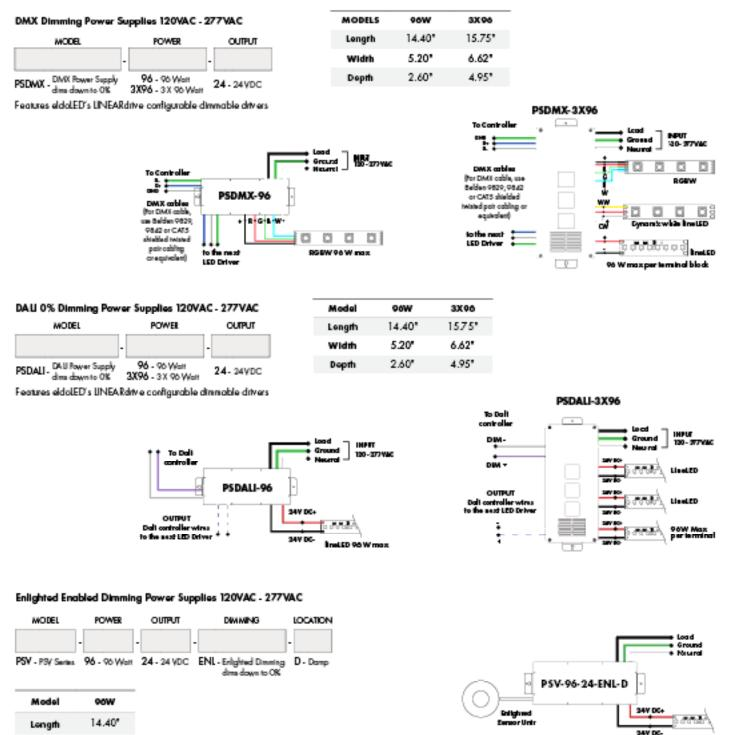
Power Supplies

Width

Depth

5.20° 2.60'

See Power Supply instructions and spec sheet for wiring information. For a complete list of compatible dimmers, see Compatible Dimming Chart on the Resources page.



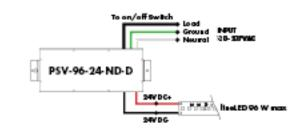
liseLED 96 Winco

Power Supplies

See Power Supply instructions and spec sheet for writing information. For a complete list of compatible dimmers, see Compatible Dimming Chart on the Resources page.

Non-Dimming Power Supply 120VAC - 277VAC

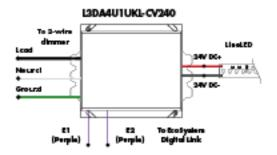
WODEL	POWER	OUTPUT	DIMWING	LOCATION
		24 - 24 VDC	U2ND - Non Dimming	• D • Damp
MODELS	96W	-		
Length	14.40*			
Width	5.20"			
Depth	2.60"			



CLUTRON.

Luminii is a lutron OEM Advantage Partner Lutron Power Supplies 1%

utron Power Supplies 1%		
WODEL.	MODELS	L3DA4U1UKL-CV240
L3DA4U1UKL-CV240	Length	4.98"
Hilume™ 1% Eco-System Voltage LED driver 20W nax	Width	4.00"
and and	Depth	2.62"



Luminii is a Lutron OBM Advantage Partner

Lutron Power Supplies 0.1%

WODEL	MODELS	L3D0
L3D0-96W24V-U	Longth	10.50"
Hilme ^{III} Q. 1% EcoSystem Voltage LED Driver with Soft-On, Fade-to-Black ^{III}	Width	5.50*
96W max	Depth	2.00"



In-Ground Power Supplies

Longth

Width

Depth

